LMC Market Information Department



Slaughter Trends 2022

Completed January 2022

NI Slaughterings December 2021

NI CATTLE AND SHEEP SLAUGHTERINGS											
		December		Year to Date							
	(5 weeks ende 5 weeks	d 01/01/22 co s ended 02/01	•	(52 weeks ended 01/01/22 compared to 52 weeks ended 02/01/21)							
CATTLE	Dec-20	Dec-21	% Change	2020	2021	% Change					
Steers	15,306	16,410	7%	174,392	176,198	1%					
Heifers	12,498	13,055	4%	136,771	134,896	-1%					
Young Bulls	2,482	2,914	17%	34,477	36,408	6%					
Total Prime Cattle	30,286	32,379	7%	345,640	347,502	1%					
Calves	490	566	16%	5,500	5,931	8%					
Cows	10,230	11,118	9%	104,506	104,694	0%					
Mature Bulls	398	450	13%	5,600	5,489	-2%					
Total Cattle	41,404	44,513	8%	461,246	463,616	1%					
SHEEP											
Lambs & Hoggets	41,353	37,565	-9%	443,141	428,641	-3%					
Ewes & Rams	1,690	2,698	60%	23,510	30,862	31%					
Total Sheep	43,043	40,263	-6%	466,651	459,503	-2%					

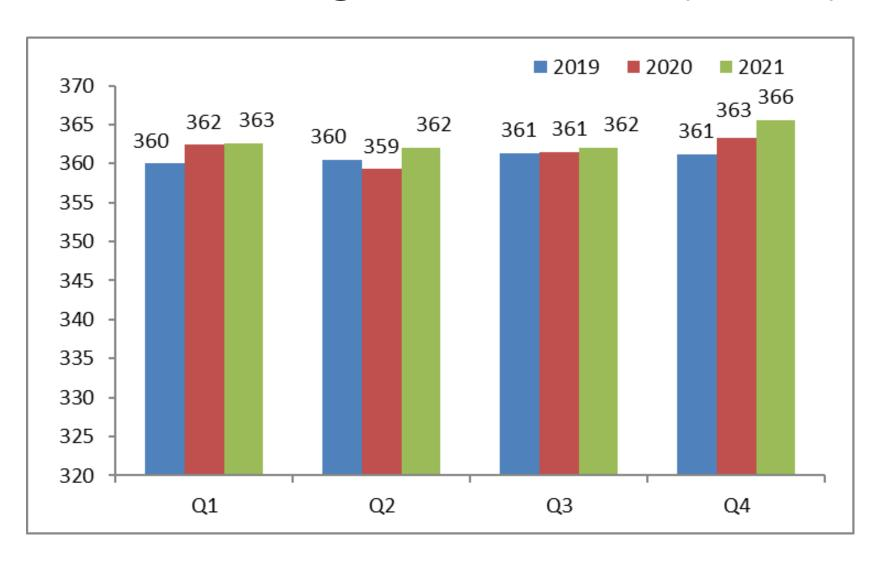
The above figures are provisional; any amendments will be incorporated in the cumulative data (source DAERA).

NI Beef & Lamb Production December 2021

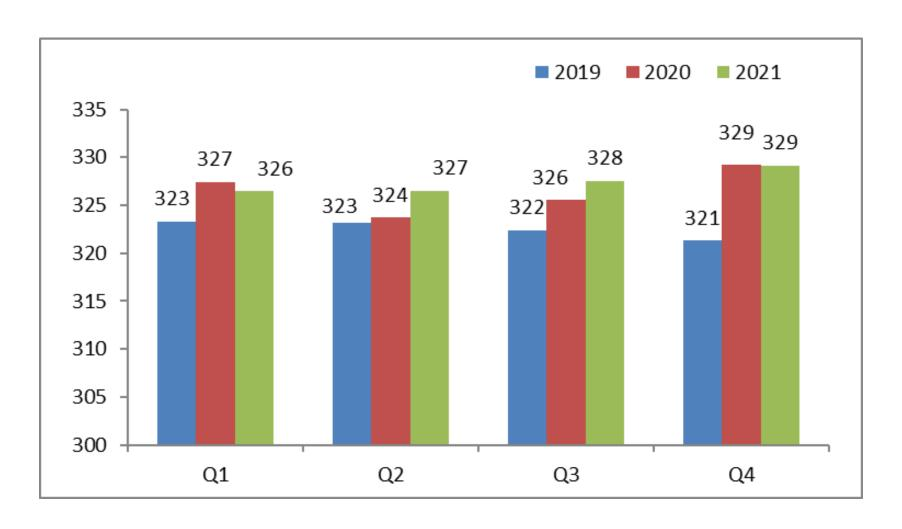
NI BEEF AND SHEEPMEAT PRODUCTION											
		December		Year to Date							
	(5 weeks ende 5 week	ed 01/01/22 co s ended 02/01	•	(52 weeks ended 01/01/22 compared to 52 weeks ended 02/01/21)							
CATTLE	Dec-20	Dec-21	% Change	2020	2021	% Change					
Steers	5,547	5,999	8%	63,096	63,986	1%					
Heifers	4,105	4,299	5%	44,667	44,165	-1%					
Young Bulls	853	1,027	20%	11,823	12,686	7%					
Total Prime Cattle	10,505	11,326	8%	119,586	120,837	1%					
Calves	89	112	26%	1,103	1,163	5%					
Cows	3,201	3,426	7%	32,655	32,461	-1%					
Mature Bulls	182	214	18%	2,582	2,594	0%					
Total Cattle	13,977	15,078	8%	155,926	157,055	1%					
SHEEP											
Lambs & Hoggets	925	868	-6%	9,617	9,375	-3%					
Ewes & Rams	46	70	54%	660	844	28%					
Total Sheep	971	939	-3%	10,277	10,219	-1%					

The above figures are provisional and are measured in '000 tonnes; any amendments will be incorporated in the cumulative data (source DAERA).

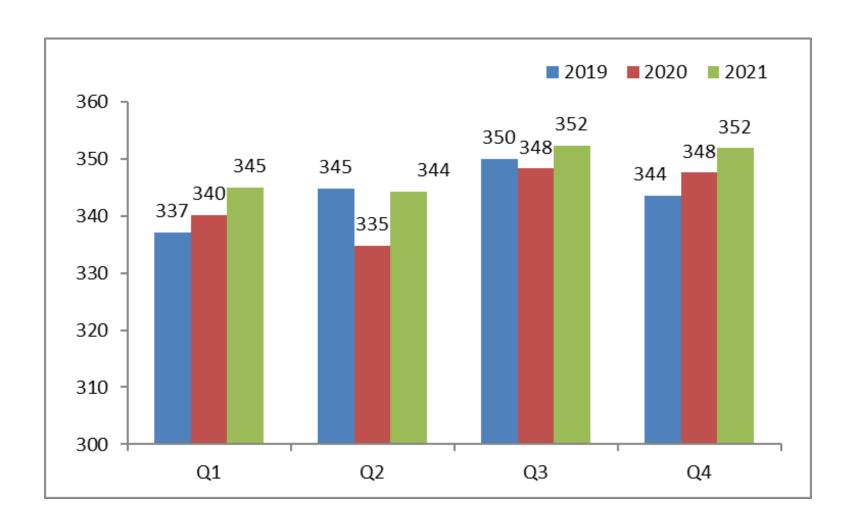
Carcase weights 2019-2021 (Steers)



Carcase weights 2019-2021 (Heifers)



Carcase weights 2019-2021 (Young Bulls)



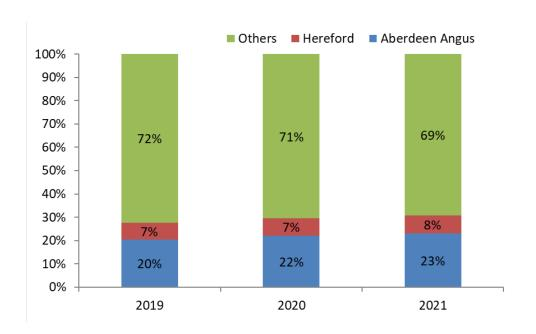
Overview of prime kill based on DWPR data October to December 2019-2021

	F	leifers		Steers	Young bulls			
	Average Cold Weight	Age at Slaughter	Average Cold Weight	Age at Slaughter	Average Cold Weight	Age at Slaughter		
2019	325.3	26.2	360.4	26.0	341.9	16.3		
2020	328.9	25.9	361.8	25.5	341.9	16.4		
2021	327.7	25.7	364.3	25.7	343.7	16.4		

Aberdeen Angus and Hereford cattle proportion of kill October to December 2019-2021

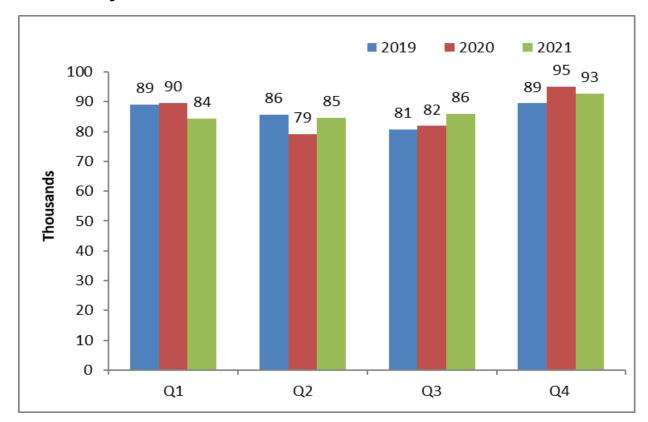
Proportion of Aberdeen Angus and Hereford cattle in price reported prime kill Quarter 4 2019-2021

Breakdown of Price reported prime kill Quarter 4 2019-2021



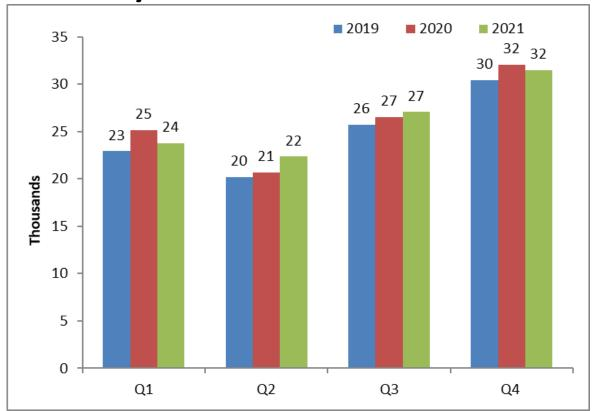
	Aberdeen Angus cattle	Hereford cattle	Others
2019	14,844	5,427	52,885
2020	15,320	5,175	48,981
2021	15,687	5,309	47,097

Quarterly NI Prime Cattle Kill 2019-2021



Prime cattle processed	2019	2020	2021
Quarter 1	88,966	89,607	84,374
Quarter 2	85,562	79,183	84,553
Quarter 3	80,692	81,839	85,876
Quarter 4	89,451	95,011	92,699

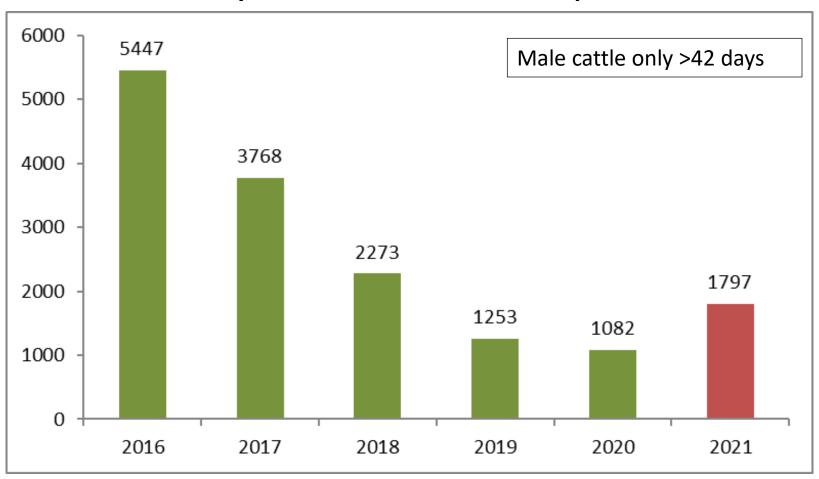
Quarterly NI Cow Kill 2019-2021



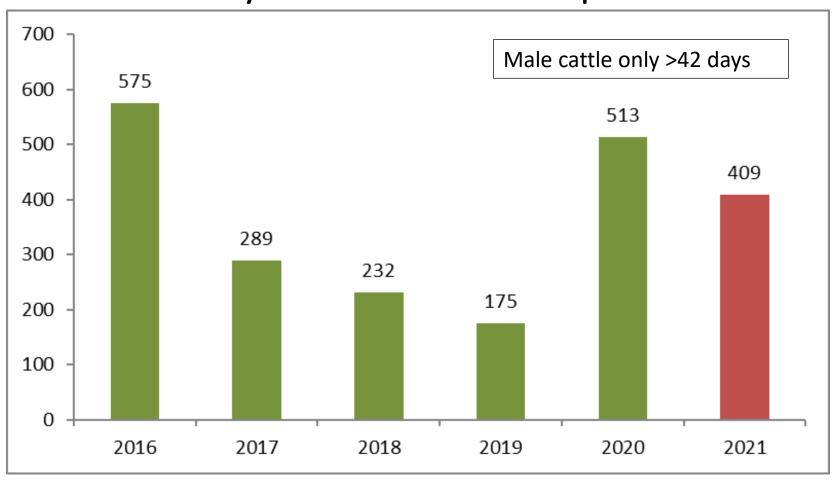
Cows processed	2019	2020	2021
Quarter 1	22,920	25,181	23,790
Quarter 2	20,206	20,688	22,344
Quarter 3	25,753	26,566	27,057
Quarter 4	30,442	32,071	31,503

Live Exports

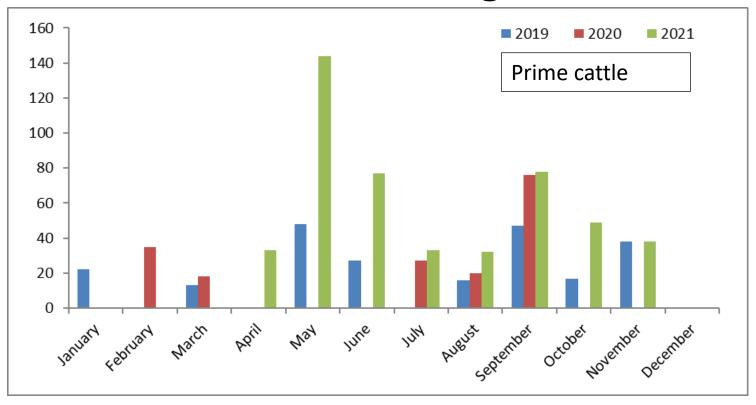
Exports to GB for further production January to December comparison



Exports to ROI for Further Production January to December comparison

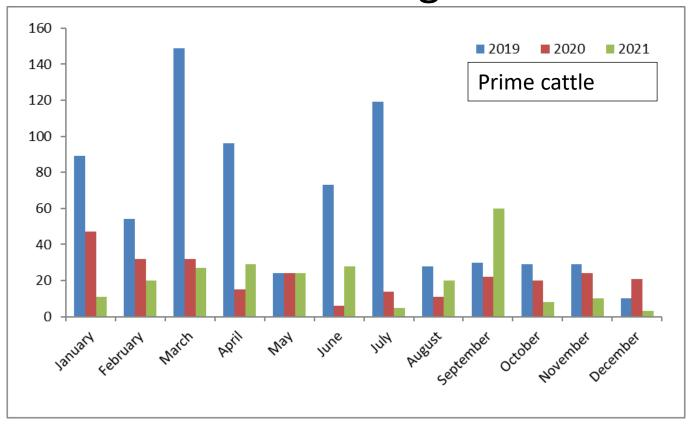


Prime cattle exports to GB for Direct Slaughter



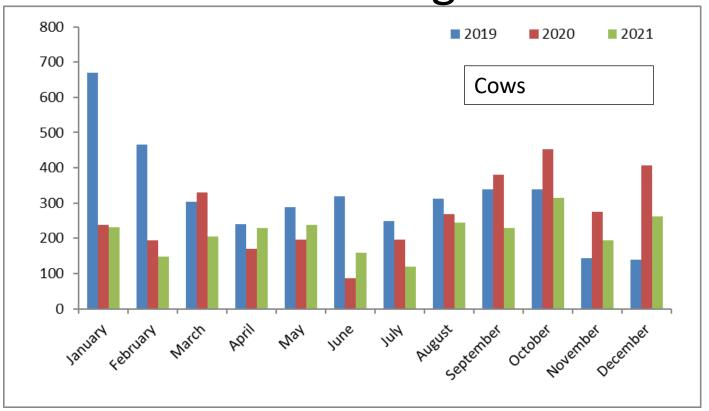
	Jan	Feb	Mar	Apr	May	Jun	Jul	Aug	Sept	Oct	Nov	Dec	Total Jan - Dec
2019	22	-	13	-	48	27	-	16	47	17	38	-	228
2020	-	35	18	-	-	-	-	47	76	-	-	-	176
2021	-	-	-	33	144	77	33	32	78	49	38	-	484

Prime cattle exports to ROI for Direct Slaughter



	Jan	Feb	Mar	Apr	May	Jun	Jul	Aug	Sept	Oct	Nov	Dec	Total Jan - Dec
2019	89	54	149	96	24	73	119	28	30	29	29	10	730
2020	47	32	32	15	24	6	14	11	31	20	24	21	277
2021	11	20	27	29	24	28	5	20	60	8	10	3	245

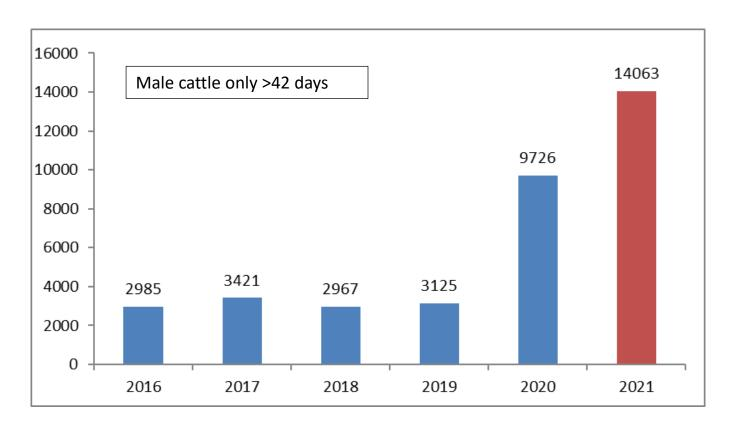
Cow exports to ROI for Direct Slaughter



	Jan	Feb	Mar	Apr	May	Jun	Jul	Aug	Sept	Oct	Nov	Dec	Total Jan - Dec
2019	670	466	304	241	289	320	248	313	339	338	143	140	3,811
2020	237	195	329	169	196	87	196	268	381	453	275	406	3,192
2021	232	149	205	229	239	160	119	245	229	315	193	263	2,578

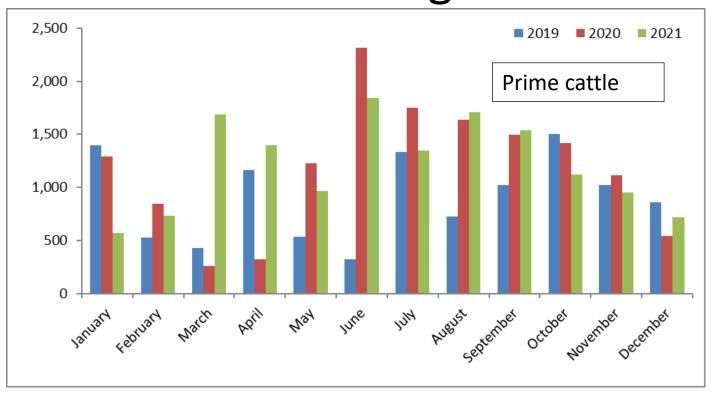
Live Imports

Imports from ROI for Further Production January to December 2016-2021



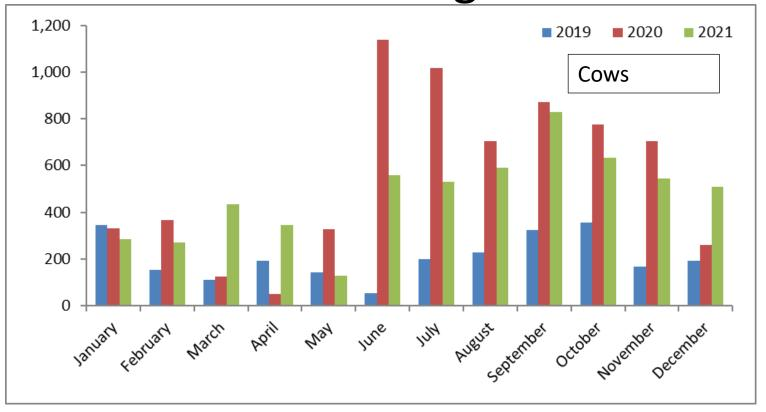
	2016	2017	2018	2019	2020	2021
Female	10,347	10,460	12,955	13,706	27,585	30,008
Male	2,985	3,421	2,967	3,125	9,726	14,063
Total	13,332	13,881	15,922	16,831	37,311	44,071

Prime cattle Imports from ROI for Direct Slaughter



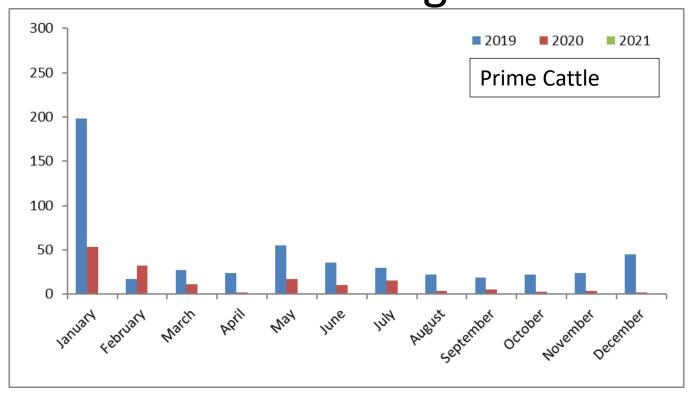
	Jan	Feb	Mar	Apr	May	Jun	Jul	Aug	Sept	Oct	Nov	Dec	Total Jan - Dec
2019	1,398	526	425	1,166	536	322	1,330	727	1,021	1,500	1,023	857	10,831
2020	1,288	847	258	324	1,224	2,316	1,752	1,635	1,493	1,415	1,115	543	14,210
2021	573	731	1,689	1,397	967	1,841	1,349	1,709	1,534	1,123	950	719	14,582

Cow Imports from ROI for Direct Slaughter



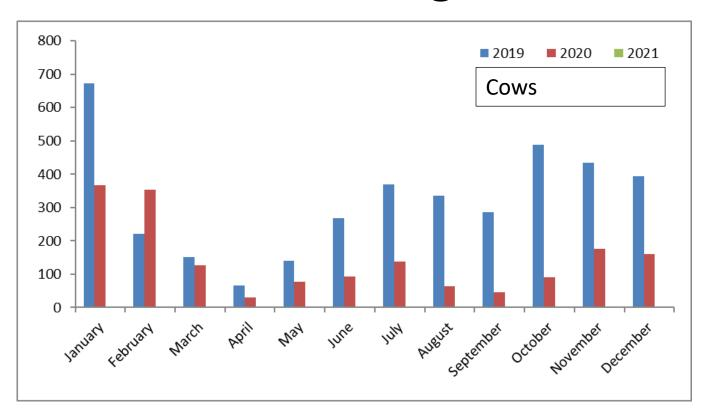
	Jan	Feb	Mar	Apr	May	Jun	Jul	Aug	Sept	Oct	Nov	Dec	Total Jan - Dec
2019	344	153	110	193	142	52	200	229	324	356	168	193	2,464
2020	331	367	126	49	328	1,137	1,018	705	873	774	704	259	6,671
2021	284	270	434	345	127	557	530	591	830	634	544	510	5,656

Prime cattle Imports from GB for Direct Slaughter



	Jan	Feb	Mar	Apr	May	Jun	Jul	Aug	Sept	Oct	Nov	Dec	Total Jan - Dec
2019	198	17	27	24	55	36	30	22	19	22	24	45	519
2020	53	32	11	2	17	10	14	5	5	3	4	2	158
2021	-	-	-	-	-	-	-	-	-	-	-	-	-

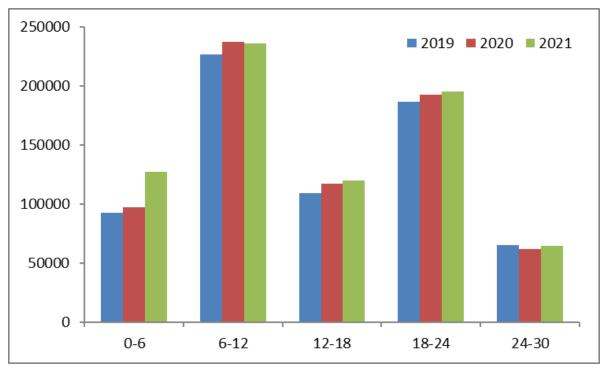
Cow Imports from GB for Direct Slaughter



	Jan	Feb	Mar	Apr	May	Jun	Jul	Aug	Sept	Oct	Nov	Dec	Total Jan - Dec
2019	673	222	152	66	141	269	370	336	287	489	435	393	3,833
2020	368	353	126	31	77	92	138	63	45	90	177	161	1,721
2021	-	-	-	-	-	-	-	-	-	-	-	-	-

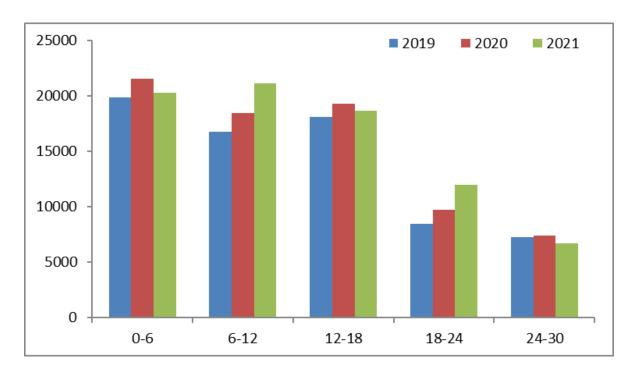
Cattle Supplies

Beef sired cattle on NI farms 31 December 2021



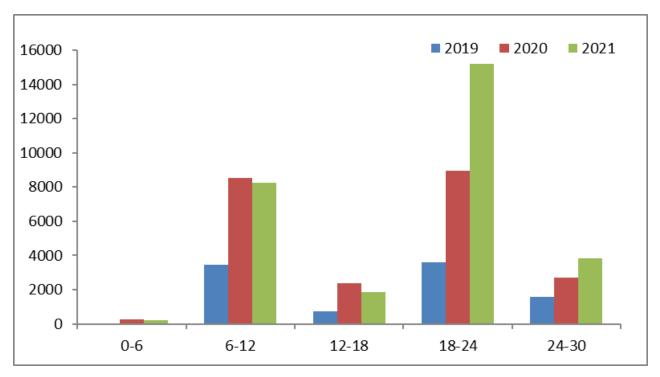
Age (Months)	2019	2020	2021	2020/2021	2019/2021
0-6	92,544	96,860	127,011	+31.1%	+37.2%
6-12	226,750	236,995	235,892	-0.5%	+4.0%
12-18	108,903	117,353	119,802	+2.1%	+10.0%
18-24	186,436	192,655	195,221	+1.3%	+4.7%
24-30	65,313	61,756	64,262	+4.1%	-1.6%

Dairy sired male cattle on NI farms 31 December 2021



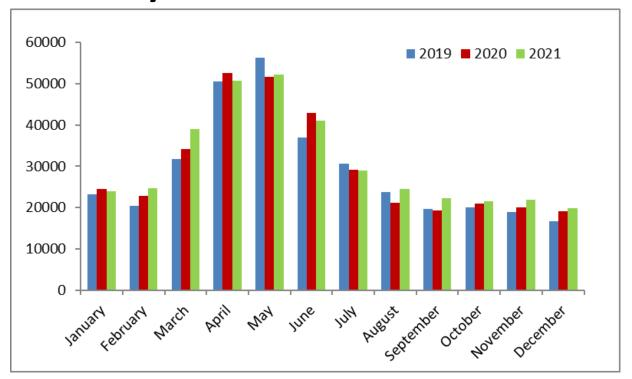
Dairy sired males Age (months)	2019	2020	2021	2020/2021	2019/2021
0-6	19,827	21,511	20,288	-5.7%	+2.3%
6-12	16,740	18,433	21,126	+14.6%	+26.2%
12-18	18,120	19,283	18,643	-3.3%	+2.9%
18-24	8,463	9,721	11,968	+23.1%	+41.4%
24-30	7,276	7,394	6,701	-9.4%	-7.9%

Nomad cattle on NI farms 31 December 2021



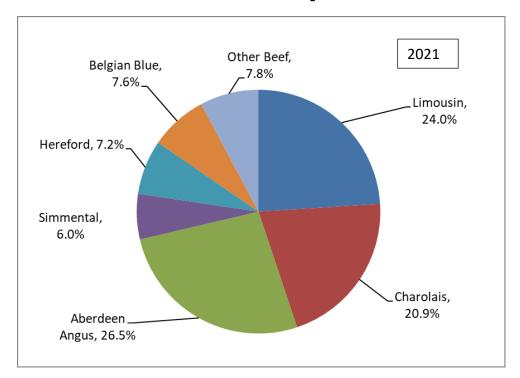
ROI Nomads (beef sired and dairy males) Age (months)	2019	2020	2021	2020/2021	2019/2021
0-6	39	262	211	-19.5%	+441.0%
6-12	3,434	8,537	8,239	-3.5%	+139.9%
12-18	733	2,397	1,876	-21.7%	+155.9%
18-24	3,588	8,951	15,184	+69.6%	+323.2%
24-30	1,556	2,702	3,823	+41.5%	+145.7%

NI Beef Sired Calf Registrations January to December 2021



	Jan	Feb	Mar	Apr	May	Jun	Jul	Aug	Sept	Oct	Nov	Dec	Total Jan - Dec
2020	24,430	22,801	34,248	52,617	51,695	42,923	29,127	21,085	19,204	20,992	20,042	19,170	358,334
2021	24,016	24,685	39,073	50,705	52,177	41,063	28,961	24,465	22,255	21,575	21,864	19,816	370,655
% Change	-1.7%	+8.3%	+14.1%	-3.6%	+0.9%	-4.3%	-0.6%	+16.0%	+15.9%	+2.8%	+9.1%	+3.4%	+3.4%

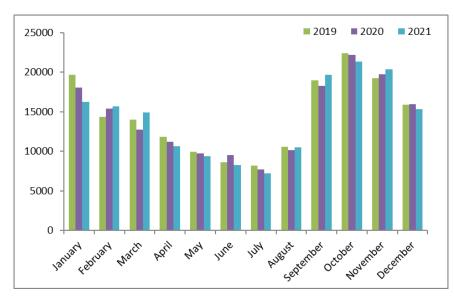
Beef Calf Registrations by Breed January to December 2021

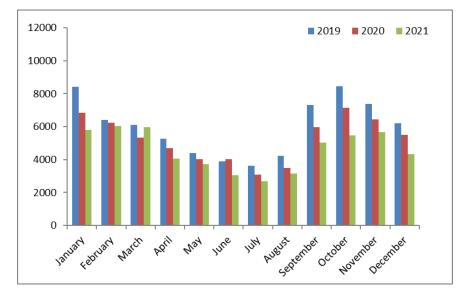


Proportion Dairy Dam	2019	2020	2021
January	53%	53%	57%
February	51%	54%	56%
March	43%	39%	41%
April	27%	25%	27%
May	20%	22%	22%
June	25%	25%	24%
July	28%	28%	27%
August	32%	35%	33%
September	41%	42%	43%
October	49%	53%	52%
November	55%	57%	60%
December	58%	61%	61%
Grand Total	36%	37%	38%

	Limousin	Charolais	Aberdeen Angus	Simmental	Hereford	Belgian Blue	Other Beef
Jan to Dec 2020	24.7%	21.6%	25.4%	6.2%	7.9%	6.7%	7.5%
Jan to Dec 2021	24.0%	20.9%	26.5%	6.0%	7.2%	7.6%	7.8%

NI Dairy Sired Calf Registrations January to December 2021



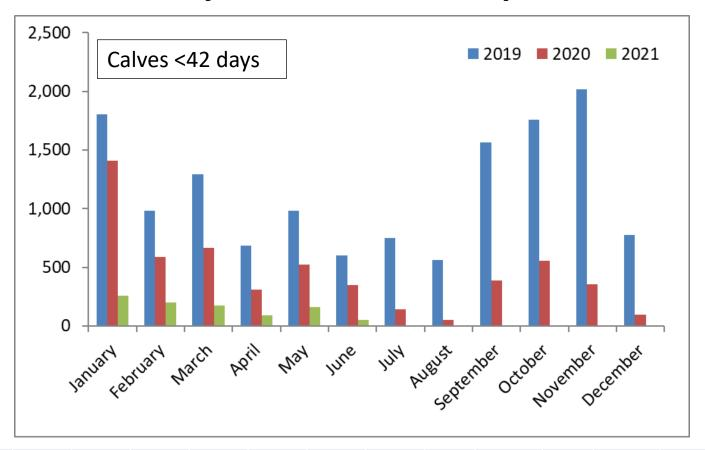


Total dairy calf registrations

Male dairy calf registrations

Male Dairy Sired	Jan	Feb	Mar	Apr	May	Jun	Jul	Aug	Sept	Oct	Nov	Dec	Total Jan - Dec
2020	6,837	6,250	5,321	4,691	4,011	4,035	3,084	3,504	5,979	7,134	6,423	5,507	62,776
2021	5,799	6,029	5,967	4,051	3,716	3,062	2,683	3,139	5,015	5,461	5,660	4,316	54,898
% Change	-15.2%	-3.5%	+12.1%	-13.6%	-7.4%	-24.1%	-13.0%	-10.4%	-16.1%	-23.5%	-11.9%	-21.6%	-12.5%

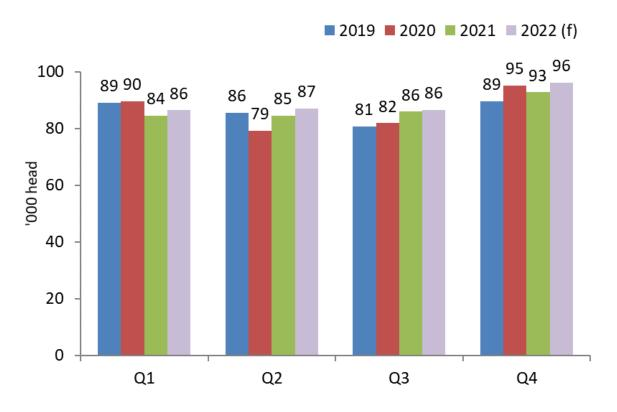
Dairy Bull Calf Exports



	Jan	Feb	Mar	Apr	May	Jun	Jul	Aug	Sept	Oct	Nov	Dec	Total Jan - Dec
2019	1,802	983	1,293	685	986	602	752	561	1,564	1,761	2,020	775	13,784
2020	1,409	589	664	310	522	347	140	53	388	555	358	95	5,430
2021	256	199	175	90	164	51	-	-	-	-	-	1	936

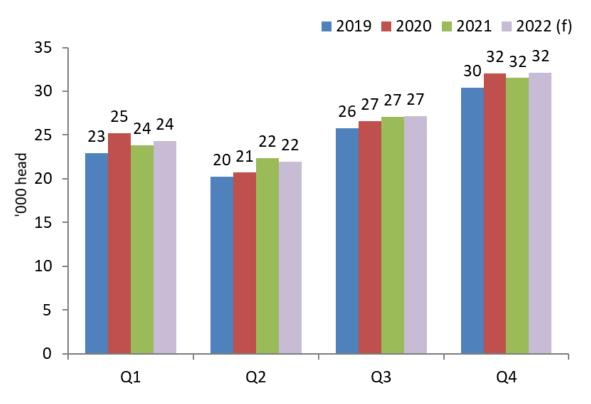
Forecast

Forecast NI Prime Cattle Kill 2022



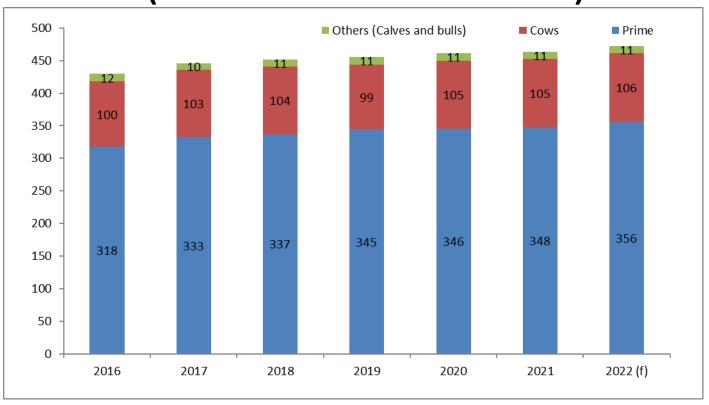
	2019	2020	2021	2022 (f)	2022/2021 % Change
Quarter 1	88,966	89,607	84,374	86,392	+2.4%
Quarter 2	85,562	79,183	84,553	87,003	+2.9%
Quarter 3	80,692	81,839	85,876	86,414	+0.6%
Quarter 4	89,451	95,011	92,699	96,173	+3.7%
Total	344,671	345,640	347,502	355,982	+2.4%

Forecast NI Cow Kill 2022



	2019	2020	2021	2022 (f)	2021/2020 % Change
Quarter 1	22,920	25,181	23,790	24,308	+2.2%
Quarter 2	20,206	20,688	22,344	21,935	-1.8%
Quarter 3	25,753	26,566	27,057	27,169	+0.4%
Quarter 4	30,442	32,071	31,503	32,138	+2.0%
Total	99,321	104,506	104,694	105,550	+0.8%

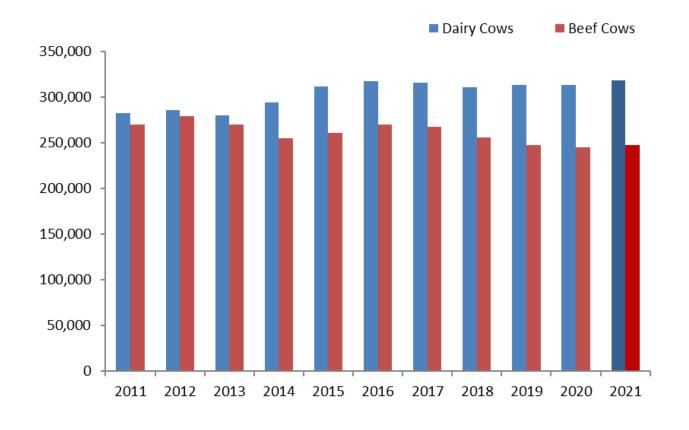
Forecast Total Cattle Kill 2022 (Inc bulls and calves)



	2017	2018	2019	2020	2021	2022 (f)
Prime	332,715	336,991	344,671	345,640	347,502	355,982
Cows	103,440	103,533	99,321	104,506	104,694	105,550
Others (Calves and bulls)	9,957	10,815	11,288	11,100	11,420	11,000
Total Throughput	446,112	451,339	455,280	461,246	463,616	472,532

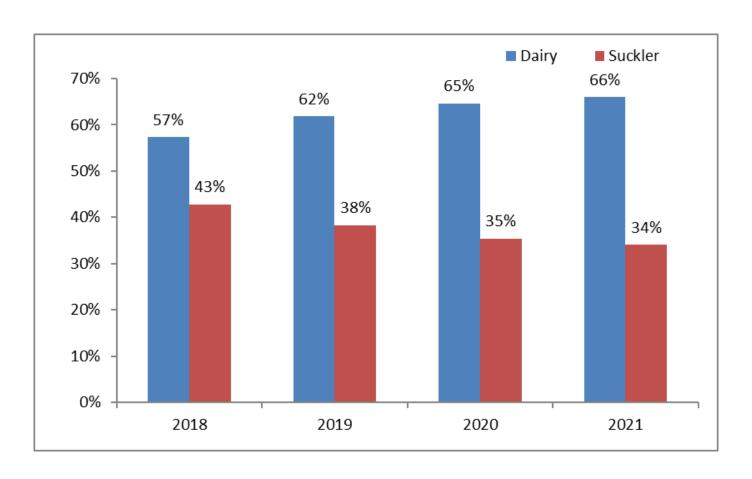
Longer term outlook

Breeding females June Census



	2011	2012	2013	2014	2015	2016	2017	2018	2019	2020	2021 (provisional)
Dairy Cows	282,487	285,369	279,481	294,192	311,520	317,146	315,800	310,718	313,549	313,283	318,372
Beef Cows	269,488	279,195	270,105	254,870	260,325	269,746	267,100	255,904	247,009	244,702	246,956

Origin cows in NI slaughter mix January to December 2018-2021



Key Assumptions for Forecast

- Live imports for direct slaughter from ROI continue at current levels
- Exports to ROI for direct slaughter continue at similar levels
- Live imports and exports to GB will be lower than previous years
- Unchanged calf exports to continent
- Current level of beef sires used on dairy herd continues
- No change in relative price differential across British Isles
- No substantial movement in exchange rates
- No substantial disease outbreak
- No substantial changes in disease controls
- Breeding herd to remain steady
- Stability in dairy market